

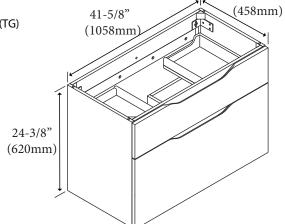
# Specification & Installation Guide

#### **Features**

- Wall hung 42" vanity: 24-3/8"(620mm)Hx 18"(458mm)Dx 41-5/8" (1058mm)W
- Furniture grade plywood layered with solid wood veneer and protected with several coats of polyurethane (No particle board or MDF used).
- Matching finish inside out
- Two fully adjustable drawers with full-extension soft-close European hardware
- Bottom drawer includes adjustable tempered glass dividers and retainers

#### **Colors/Finishes**

- · Ash Grey (AG)
- Glossy White (GW)
- Walnut (WA)
- Studio Grey (TG)



#### **Top/Basin options**

- White, Soft Grey or White Carrara Quartzstone<sup>™</sup> top & white under mount ceramic basin
- Glossy White X-Stone top/basin
- Ceramic basin
- Tempered glass top/basin
- Glossy or Matte White X-Stone flat countertop

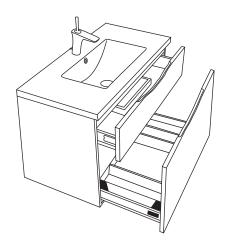
### **Package Dimensions**

43" x 21"x 28"

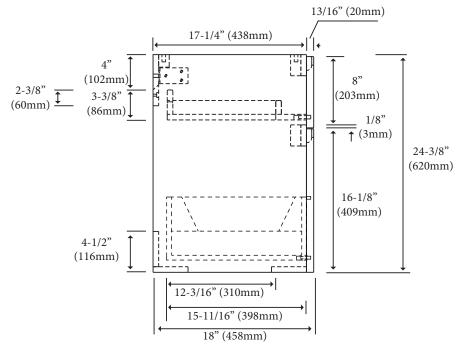
#### Weight

18"

123 lbs. / 56 kgs



### SIDE VIEW



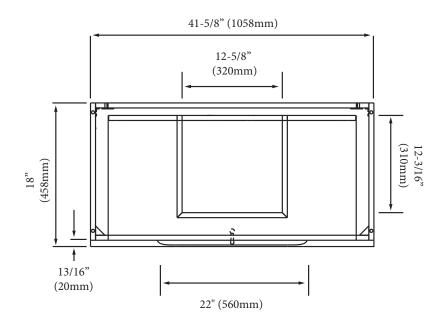
01 | Page

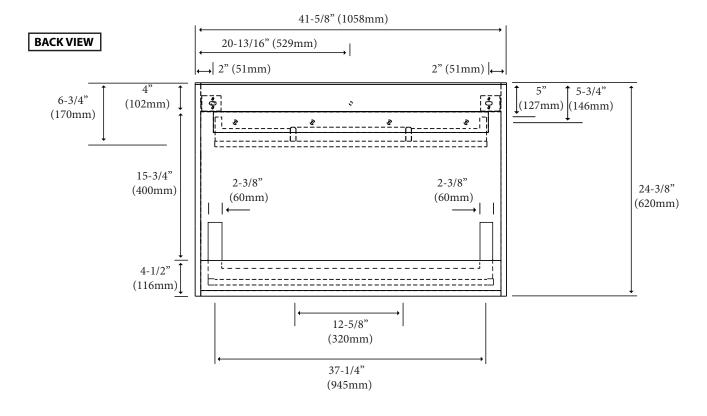
For clarification, please contact Madeli Customer Care at (800)-819-6988 or (305)-718-8817 Ext. 1



# Specification & Installation Guide

### **TOP VIEW**



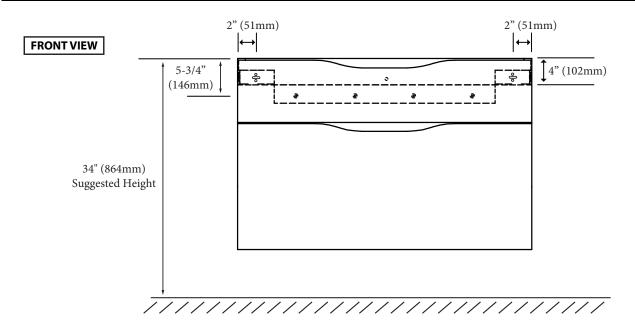


02 | Page

For clarification, please contact Madeli Customer Care at (800)-819-6988 or (305)-718-8817 Ext. 1 All dimensions are approximate and subject to standard tolerance. Specifications subject to change without prior notice.

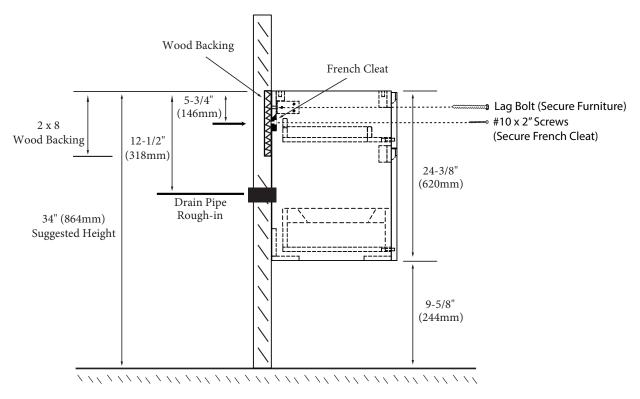


# Specification & Installation Guide



### TYPICAL INSTALLATION

The typical dimensions shown will result in vanity cabinet height of 34" (864mm). Depending on the countertop selected, the total height will vary from 35-1/4" (895mm) to 36-1/2" (927mm). For above-counter vessels with typical heights between 4" and 6", it is suggested to lower the cabinet to 31" (785mm). If alternate heights are desired, adjust the rough-in and backing material heights using the dimensions provided.



03 | Page

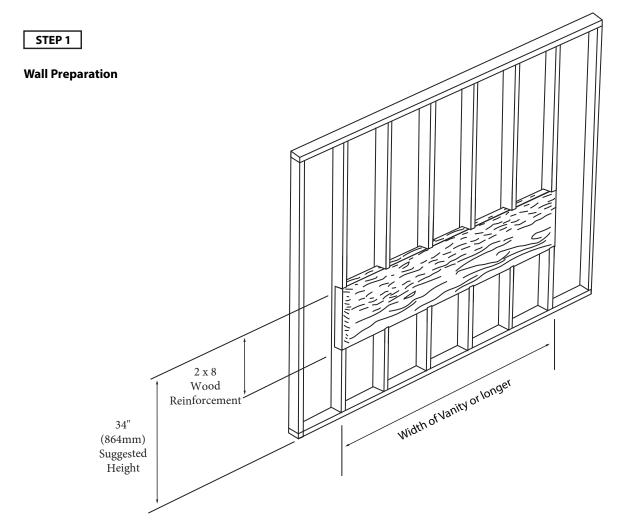
For clarification, please contact Madeli Customer Care at (800)-819-6988 or (305)-718-8817 Ext. 1 All dimensions are approximate and subject to standard tolerance. Specifications subject to change without prior notice.



# Specification & Installation Guide

### **INSTALLATION INSTRUCTIONS**

Item	French Cleat	#10 x 2" Screws	Anchors	Screw	Silicone (not included)
Qty.	1	4	3	3	1
		( <del>)</del>			SILICONE

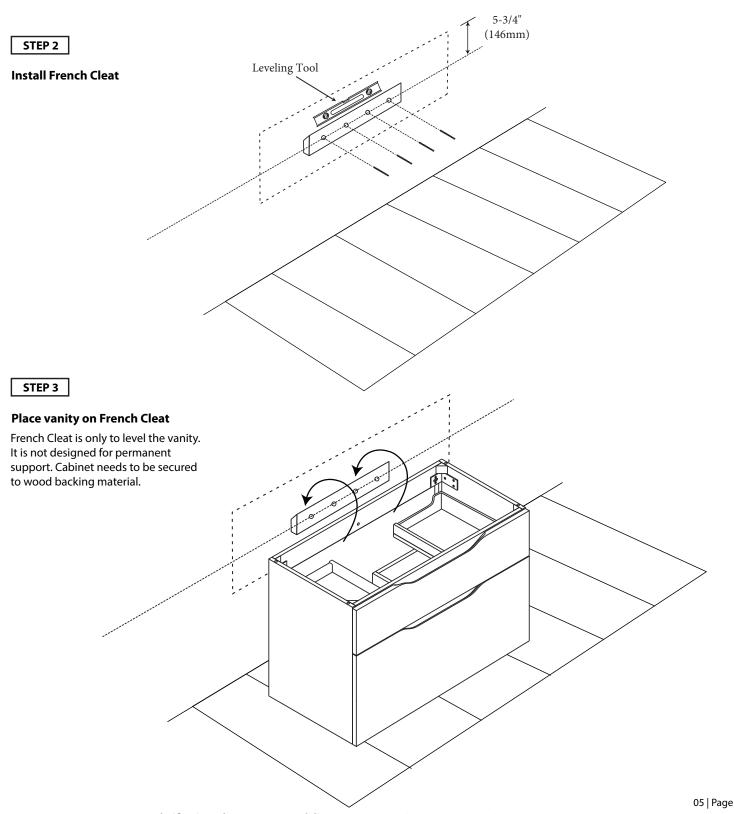


04 | Page

For clarification, please contact Madeli Customer Care at (800)-819-6988 or (305)-718-8817 Ext. 1 All dimensions are approximate and subject to standard tolerance. Specifications subject to change without prior notice.

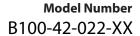


# Specification & Installation Guide



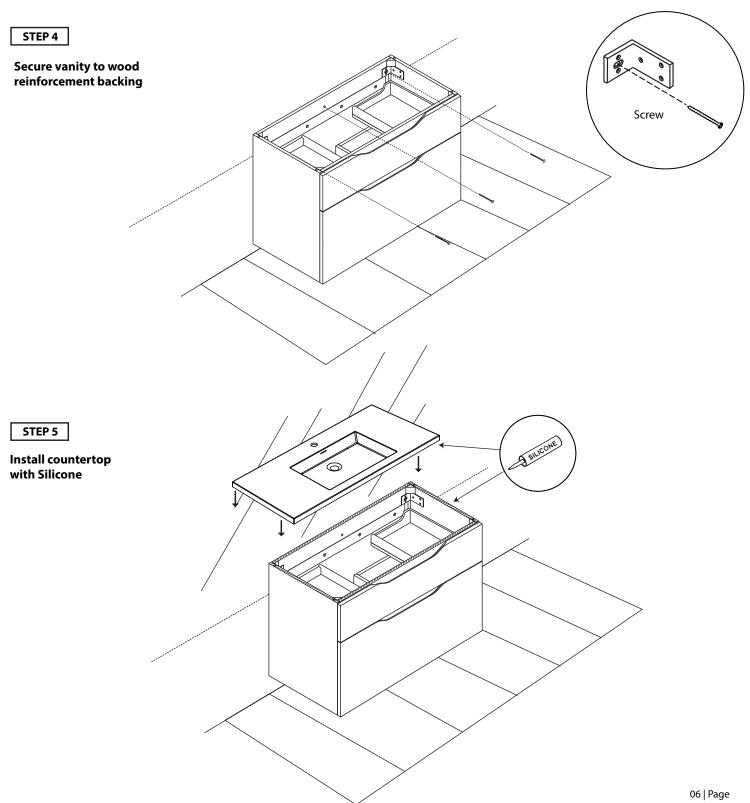
For clarification, please contact Madeli Customer Care at (800)-819-6988 or (305)-718-8817 Ext. 1

All dimensions are approximate and subject to standard tolerance. Specifications subject to change without prior notice.





# Specification & Installation Guide



For clarification, please contact Madeli Customer Care at (800)-819-6988 or (305)-718-8817 Ext. 1 All dimensions are approximate and subject to standard tolerance. Specifications subject to change without prior notice.

Rev. 090518